For the Periods Ending June 30, 2023

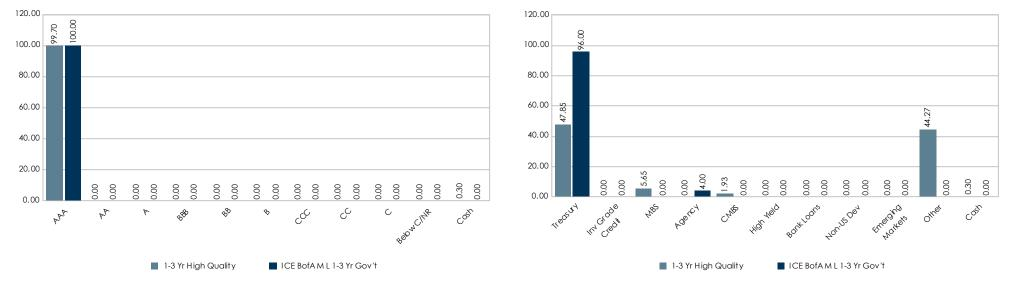
Portfolio Description	Portfolio Information		
Strategy Short Term Fixed Income Portfolio	Minimum initial investment \$50,000		
Manager Atlanta Capital Management Company	Minimum subsequent investments \$5,000		
Vehicle Separately Managed Account	Minimum redemption \$5,000		
Benchmark BofA ML 1-3 Yr Gov't	<ul> <li>The Portfolio is open twice a month, on the first business day following a Portfolio Valuation date, to accept Member contributions or redemptions.</li> <li>The Portfolio is valued on the 15th and last business day of the month. If the 15th is not a business day, the valuation is the next succeeding business day.</li> <li>The Administrator must have advance written notification of Member contributions or redemptions.</li> </ul>		
Performance Inception Date July 1996			
Fees Manager Fees - 10 bps; Admin Fees - 10.5 bps			
Total Expenses Approximately 22 bps			

Dollar Growth Summary (\$000s)		
Beainnina Market Value	FYTD 218.085	1 Year 214,937
Net Additions	-24,200	-19,032
Income	4,767 3,308	2,748 4,131
Gain/Loss Ending Market Value	1,459 <b>198,653</b>	-1,383 <b>198,653</b>
	<b>Beginning Market Value</b> Net Additions Return on Investment Income Gain/Loss	FYTDBeginning Market Value218,085Net Additions-24,200Return on Investment4,767Income3,308Gain/Loss1,459

For the Periods Ending June 30, 2023

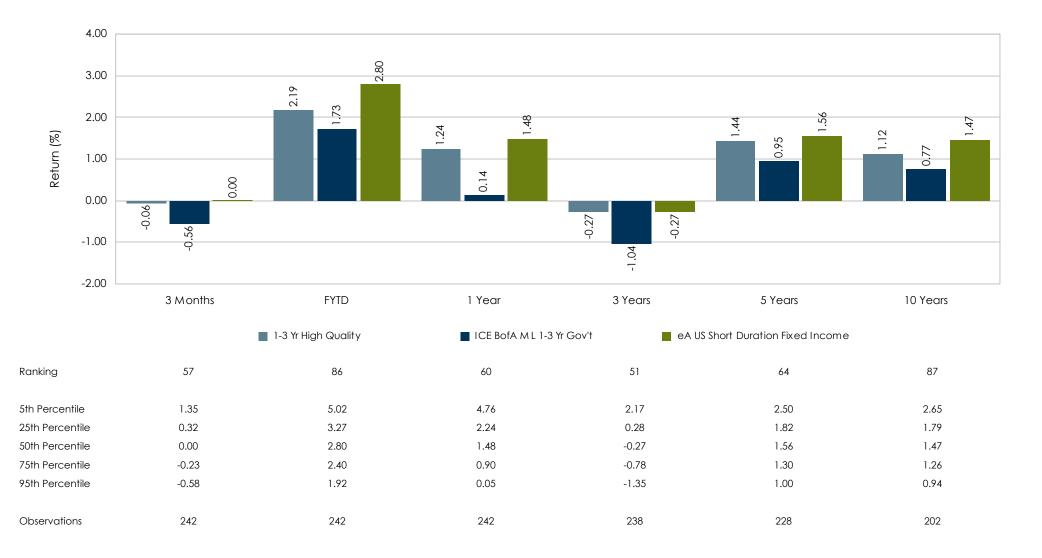


#### **Quality Allocation**



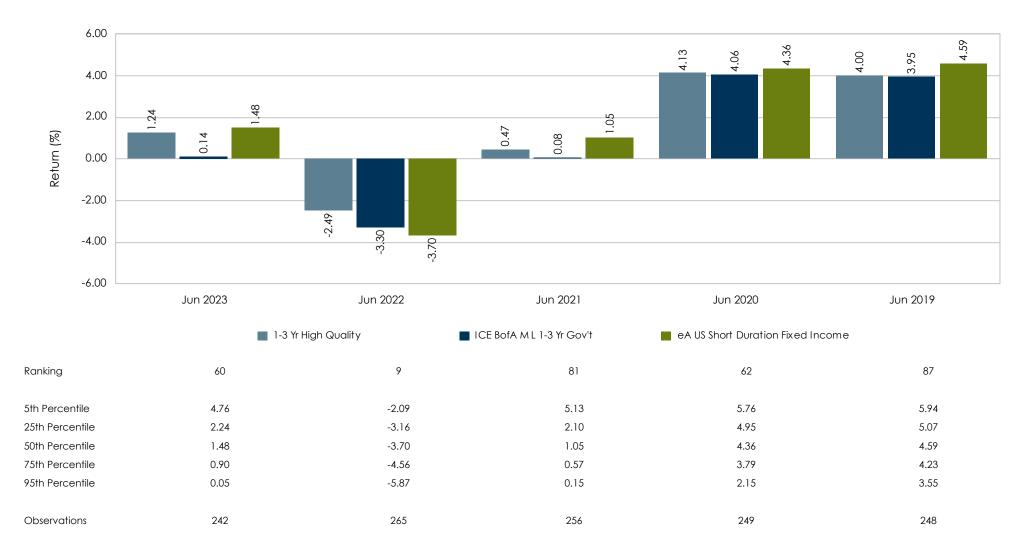
The Other sector consists of ABS, CMO, Convertibles, Municipals, Private Placements/144As and TIPS.

For the Periods Ending June 30, 2023



The rankings represent the portfolio's returns versus a peer universe. The rankings are on a scale of 1 to 100 with 1 being the best.

For the One Year Periods Ending June



The rankings represent the portfolio's returns versus a peer universe. The rankings are on a scale of 1 to 100 with 1 being the best.