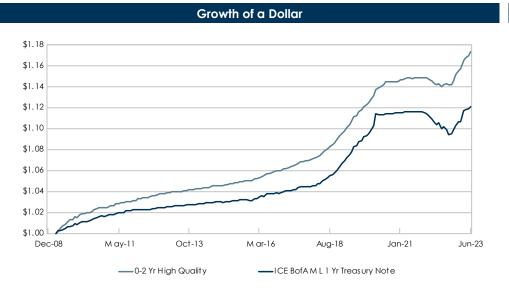
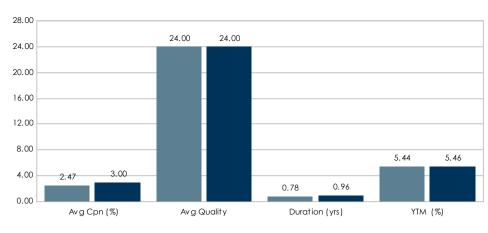
For the Periods Ending June 30, 2023

Portfolio Description	Portfolio Information		
Strategy Ultra-Short Term Fixed Income Portfolio	Minimum initial investment \$50,000		
Manager Atlanta Capital Management Company	Minimum subsequent investments \$5,000		
Vehicle Separately Managed Account	Minimum redemption \$5,000		
Benchmark BofA ML 1 Yr Treasury Note	The Portfolio is open twice a month, on the first business day following the		
Performance Inception Date April 2009	Portfolio Valuation date, to accept Member contributions or redemptions.		
Fees Manager Fees - 10 bps; Admin Fees - 10.5 bps	The Portfolio is valued on the 15th and last business day of the month. If the 15th is not a business day, the valuation is the next succeeding business day.		
Total Expenses Approximately 23 bps			
	<ul> <li>The Administrator must have advance written notification of Member contributions or redemptions.</li> </ul>		

Portfolio Objectives and Constraints	Dollar Growth Summary (\$000s)		
<ul> <li>Invests in Government and high quality securities while maintaining an average maturity of approximately one year.</li> </ul>	Beginning Market Value	FYTD 160,509	1 Year 170,292
<ul> <li>Outperform the ICE BofA ML 1 Yr Treasury Note over a complete market cycle (usualy 3 to 5 years).</li> </ul>	Net Additions Return on Investment	-2,259 4,297	-12,350 4,605
Rank above median in a relevant peer group universe.	Income	2,286	2,922
The Portfolio is subject to interest rate and credit risk, which may cause a loss	Gain/Loss	2,011	1,682
of principal. Shares of the Portfolio are neither insured nor guaranteed by any US Government Agency, including the FDIC.	Ending Market Value	162,547	162,547

For the Periods Ending June 30, 2023





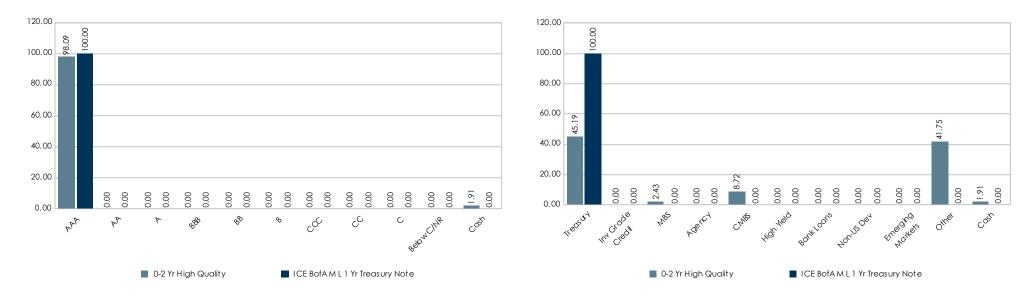
**Characteristics** 

### Quality Allocation

**Sector Allocation** 

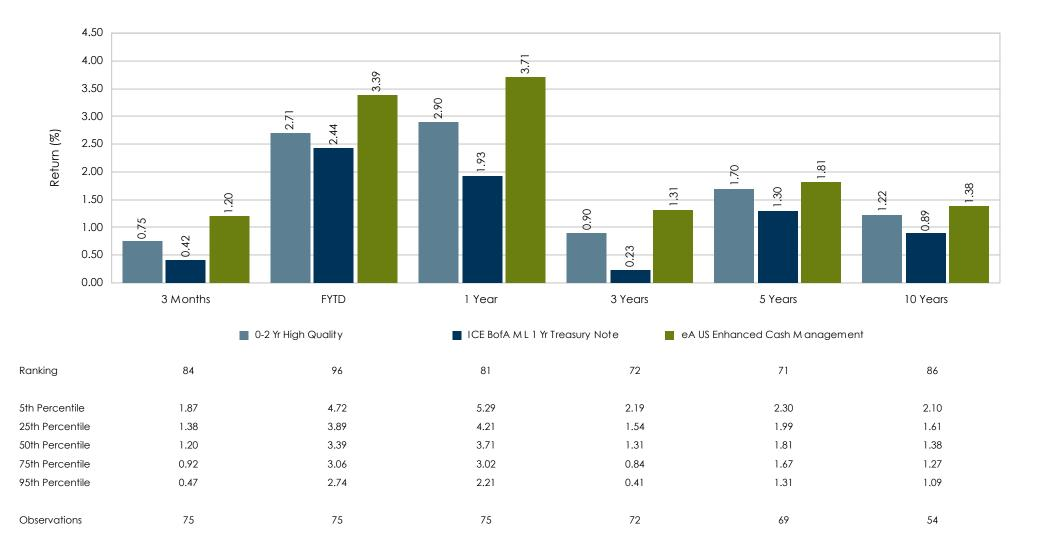
ICE BofA M L 1 Yr Treasury Note

0-2 Yr High Quality



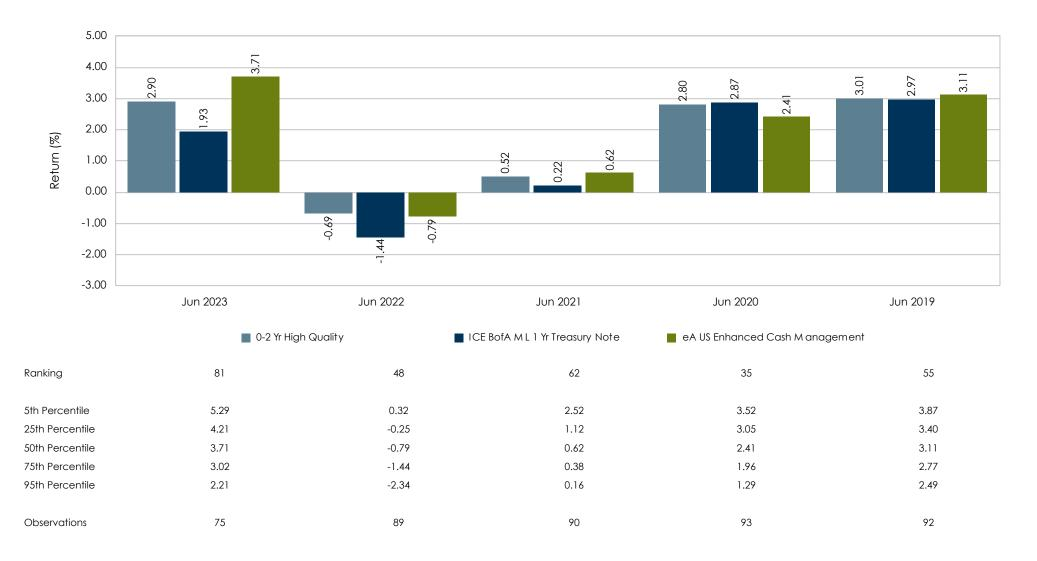
The Other sector consists of ABS, CMO, Convertibles, Municipals, Private Placements/144As and TIPS.

For the Periods Ending June 30, 2023



The rankings represent the portfolio's returns versus a peer universe. The rankings are on a scale of 1 to 100 with 1 being the best.

For the One Year Periods Ending June



The rankings represent the portfolio's returns versus a peer universe. The rankings are on a scale of 1 to 100 with 1 being the best.